



# ASSESSMENT REPORT 2019

# **SEDCO** Capital



#### INTRODUCTION

The Assessment report is designed to provide feedback to signatories to support ongoing learning and development.

A brief description of the each section of this report and how it should be interpreted is provided below. The high-level assessment methodology can be found here and a companion document explaining the assessment of each indicator can be found here

#### ORGANISATIONAL OVERVIEW

This section provides an overview of the main characteristics of your organisation. This determined which modules and indicators you reported on and determines your peer groups.

#### SUMMARY SCORECARD

This section provides an overview of your aggregate score for each module and the median score. These bands range from 'A+' (top band) to 'E' (lowest band).

#### ASSESSMENT BY MODULE

For each module you reported on, you will see a section that shows your:

- Year-on-year performance
- Indicator scorecard
- Section scores
- Comparison to peer groups

#### **PUBLISHING IN THE DATA PORTAL**

#### YEAR ON YEAR PERFORMANCE

These charts show the trend in your module band over the last three years, and also shows the trend across the average of all reporting signatories.

#### INDICATOR SCORECARD

Your indicator scorecard summarises the scores you achieved for each assessed indicator within each module.

These will range from zero stars to three stars. It also provides basic information about the performance of your organisation compared with other signatories that responded to that indicator. The number of stars determines your overall module score. Please refer to the assessment methodology summary for additional information about how these scores are calculated.

#### PEER COMPARISON

Your total aggregated performance band for each module will be compared against your peer groups in a series of distribution charts.

Assessment Reports and private Transparency Reports are confidential and only accessible to the reporting signatory on the Data Portal.

However, the Data Portal does facilitate signatories to share these reports bilaterally with other signatories.

To request access, use the "Find A Report" tab to search, and click "Request access". To check pending requests on your own reports, go to "Settings and Requests" tab. Your nominated Data Portal Contact can approve or decline requests.

#### **PUBLICATION GUIDELINES**

It is permitted to publish your Assessment Report outside of the Data Portal, however you must take every care not to represent scores out of context, and include access to or references to: the PRI assessment methodology; your full Assessment Report (if only a section is published); and your Transparency Report.

Assessment Reports are the intellectual property of PRI. Third party organisations who have accessed assessment reports outside of the Data Portal and intend to use assessment reports require the prior written consent of PRI (other than for internal use or research or for the sole benefit of the organisation whose report this refers to.

In no case, can this report or any content of it be sold to other parties.

#### **PRI DISCLAIMER**

This document is based on information reported directly by signatories. Moreover, the underlying information has not been audited by the PRI or any other party acting on its behalf. While every effort has been made to produce a fair representation of performance, no representations or warranties are made as to the accuracy of the information presented, and no responsibility or liability can be accepted for damage caused by use of or reliance on the information contained within this report.

# Organisational Overview

This section provides an overview of your organisation. These characteristics are used to define your peer groups.

MAIN CHARACTERISTICS				
Name	SEDCO Capital			
Signatory Category	Investment Manager			
Signatory Type	Fund management; Fund of funds, manager of managers, sub-advised products			
Size	US\$ 5 - 9.99 billion AUM			
Signed PRI Initiative	2014			
Region	Middle East			
Country	Saudi Arabia			
Disclosure of Voluntary Indicators	16% from 45 Voluntary indicators			

#### YOUR ORGANISATION'S ASSETS UNDER MANAGEMENT (AUM)†

	TOUR ORGANISATION SASSETS UNDER MANAGEMENT (AUM)T						
Asset Class	Internally Managed	Externally Managed					
Listed equity	<10%	10-50%					
Fixed income	<10%	<10%					
Private equity	10-50%	10-50%					
Property	10-50%	<10%					
Infrastructure	0	0					
Commodities	0	0					
Hedge funds	0	0					
Forestry	0	0					
Farmland	0	0					
Inclusive finance	0	0					
Cash	<10%	0					
Other 1	0	<10%					
Other 2	0	0					

 $\dagger$  Asset classes were aggregated to four ranges: 0%; <10%; 10-50% and >50%

# Summary Scorecard

AUM	Module Name	Your Score Your Median Score Score					
	01.Strategy & Governance	A+					
Indirect - Manager Sel., App. & Mon							
10-50%	02. Listed Equity	A+					
<10%	03. Fixed Income - SSA	Not reported					
<10%	04. Fixed Income - Corporate Financial	Not reported					
<10%	05. Fixed Income - Corporate Non-Financial	Not reported					
10-50%	07. Private Equity	A+					
<10%	08. Property	Not reported					
Direct & Active	Ownership Modules						
<10%	10. Listed Equity - Incorporation	A+					
<10%	11. Listed Equity - Active Ownership	в					
<10%	13. Fixed Income - Corporate Financial	Not reported					
10-50%	16. Private Equity	A+					
10-50%	17. Property	A					

# Strategy And Governance

#### Indicator Scorecard

Module	Strategy and Governance
Total Score	29 ★ (out of a maximum 30 ★ from 10 indicators). Your score includes 3 additionally assessed indicators and the additional part of your score was calculated from SG 08.a, SG 08.b, SG 11.
Band	A+

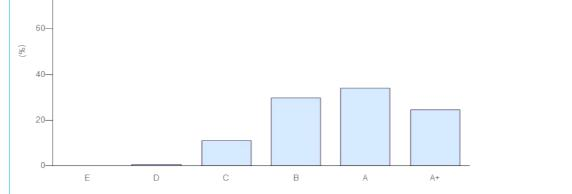
SECTION			INDICATOR	MEDIAN	YOUR	CHANGE AGAINST	
SECTION	NUMBER	ТҮРЕ	TOPIC	PEER SCORE (# PEERS)	SCORE	LAST YEAR	
	SG 01	CORE	RI Policy and coverage	<b>★★★</b> (1728)	***	_	
RI Policy	SG 02	CORE	Publicly available RI policy or guidance documents	★★☆ (1728)	***	•	
	SG 03	CORE	Conflicts of interest	<b>★★★</b> (1728)	***	_	
Objective & Strategies	SG 05	CORE	RI goals and objectives	<b>★★★</b> (1728)	***	_	
	SG 07	CORE	RI roles and responsibilities	<b>★★★</b> (1728)	***	_	
Governance & Human Resources	SG 08a	ADDITIONAL	RI in performance management & rewards	<b>★★★</b> (1728)	***	_	
	SG 08b	ADDITIONAL	RI in personal development / training	★★☆ (1728)	***	_	
	SG 09	CORE	Collaborative organisations / initiatives	★★☆ (1728)	***	_	
Promoting RI	SG 10	CORE	Promoting RI independently	<b>★★★</b> (1728)	***	_	
	SG 11	ADDITIONAL	Dialogue with public policy makers or standard setters	★☆☆ (1728)	***	_	
ESG Issues In Asset Allocation	SG 14	ADDITIONAL	Investment risks and opportunity	<b>★★★</b> (1728)	***	_	
Assurance of Responses	CM 01	ADDITIONAL	Assurance, verification, or review	★★☆ (1728)	***	•	

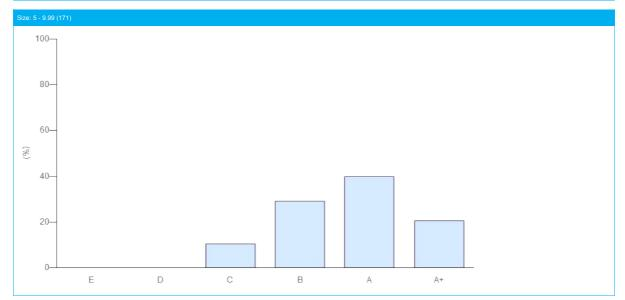
Your Strategy and Governance module score has been compared to relevant peer groups in a series of distribution charts below.



Your Strategy and Governance module score has been compared to relevant peer groups in a series of distribution charts below.

Module	STRATEGY AND GOVERNANCE
Band	A+
Category: Investment Manager (1343)	
100	
80—	





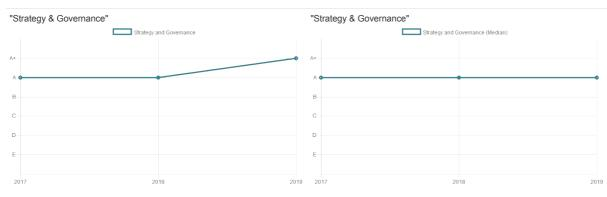
Your Strategy and Governance module score has been compared to relevant peer groups in a series of distribution charts below.





#### Your Company Year-On-Year Performance

#### Average Year-On-Year Trends



# Indirect - Listed Equity

#### Indicator Scorecard

A+

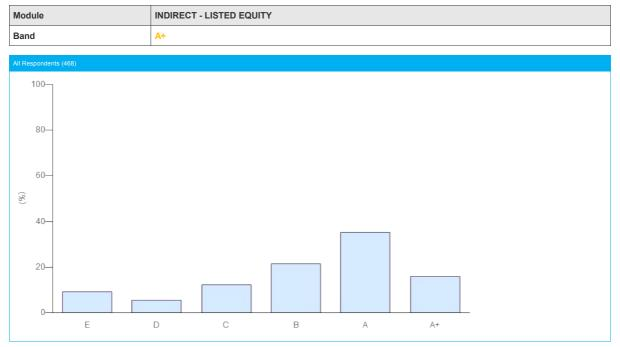
Band

#### Module Indirect - Listed Equity

Total39 ★ (out of a maximum 39 ★ from 13 indicators). Your score includes 4 additionally assessed indicators and the additional part of yourScorescore was calculated from SAM 02.2b, SAM 02.4, SAM 03.1a, SAM 03.1b.

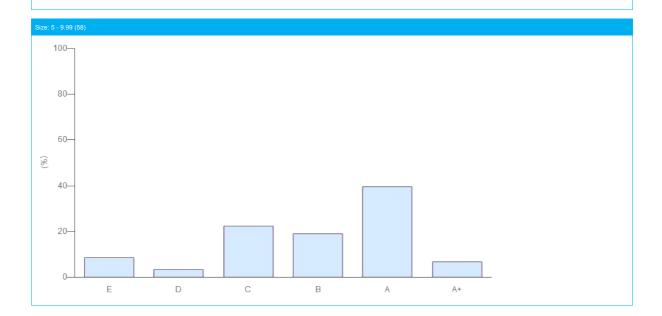
SECTION			INDICATOR	MEDIAN	YOUR	CHANGE AGAINST LAST
SECTION	NUMBER	ТҮРЕ	ТОРІС	PEER SCORE (# PEERS)	SCORE	YEAR
Overview	SG 12.3	CORE	Selection, appointment and review of investment consultants	<b>★★★</b> (156)	N/A	_
Overview	SG 12.5	CORE	Monitoring fiduciary managers	<b>★★★</b> (116)	N/A	_
	SAM 02.1	CORE	Selection - RI in documentation	<b>★★★</b> (468)	***	_
	SAM 02.2a	CORE	Selection - Strategy	★★★ (468)	***	-
	SAM 02.2b	ADDITIONAL	Selection - ESG people/oversight	★★★ (468)	***	-
	SAM 02.2c	CORE	Selection - Portfolio construction/valuation	★★☆ (468)	***	-
Selection	SAM 02.3	CORE	Selection processes - General	★★★ (468)	***	_
Selection	SAM 02.4	ADDITIONAL	Selection processes - RI considerations	<b>★★★</b> (468)	***	-
	SAM 03.1a	ADDITIONAL	Selection -Engagement	★★☆ (292)	***	-
	SAM 03.1b	ADDITIONAL	Selection - (Proxy) voting	★★☆ (279)	***	-
	SAM 03.2	ADDITIONAL	Selection - Engagement effectiveness	★★☆ (292)	***	-
	SAM 03.3	ADDITIONAL	Selection - (Proxy) voting effectiveness	★☆☆ (279)	***	_
	SAM 04.1	CORE	Appointment - General	★★☆ (444)	***	_
Appointment	SAM 04.2	CORE	Appointment - Objectives & Controls	★★★ (444)	***	-
	SAM 04.3	ADDITIONAL	Appointment - Incentives & Controls	★★☆ (444)	***	_
	SAM 05.1	CORE	Monitoring - General	<b>★★★</b> (468)	***	_
	SAM 05.2	ADDITIONAL	Monitoring - Measuring progress	★☆☆ (468)	***	_
Monitoring	SAM 06.1a	ADDITIONAL	Monitoring - Engagements	★★☆ (292)	***	-
	SAM 06.1b	ADDITIONAL	Monitoring - (proxy) Voting	★★☆ (279)	***	•
	SAM 07	CORE	Percentages of (proxy) votes cast	<b>☆☆☆</b> (279)	***	-
Outputs and Outcomes	SAM 09.1	ADDITIONAL	Examples of ESG factors	<b>★★★</b> (468)	***	-
Communication	SG 19	CORE	Disclosure of RI considerations	★☆☆ (468)	***	-

Your Indirect - Listed Equity module score has been compared to relevant peer groups in a series of distribution charts below.

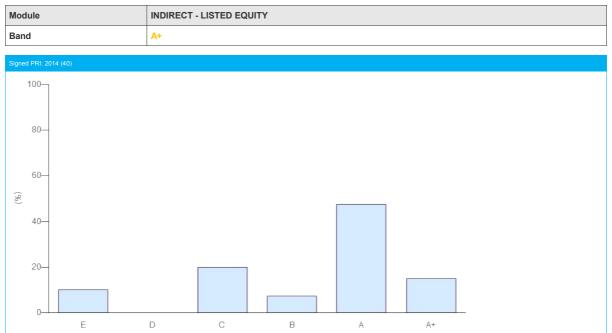


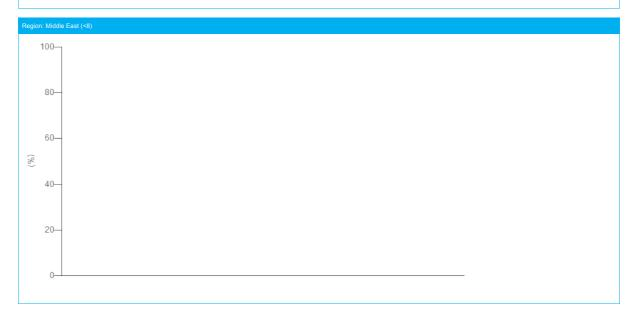
Your Indirect - Listed Equity module score has been compared to relevant peer groups in a series of distribution charts below.

Module		INDIRECT - LISTED EQUITY					
Band		A+					
Category: Investn	nent Manager (165)						
100- 80-							
80 <u>-</u> 60-							
8 40-							
20—							
0	E	D	С	В	A	A+	



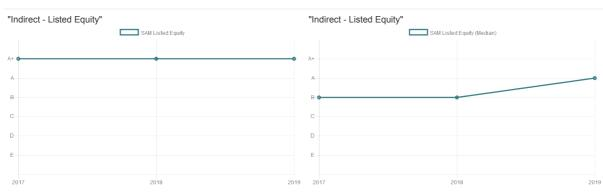
Your Indirect - Listed Equity module score has been compared to relevant peer groups in a series of distribution charts below.





#### Your Company Year-On-Year Performance

#### Average Year-On-Year Trends



#### **Indirect - Private Equity**

#### Indicator Scorecard

A+

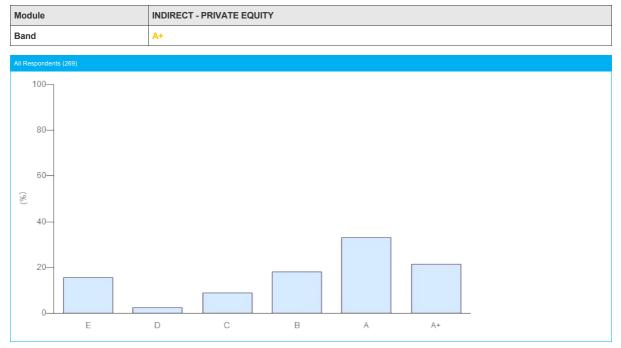
Band

#### Module Indirect - Private Equity

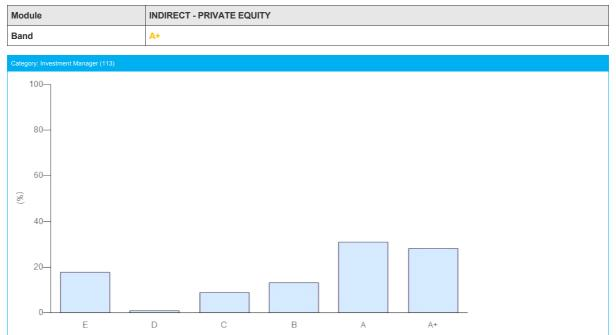
Total<br/>Score36 ★ (out of a maximum 36 ★ from 12 indicators). Your score includes 4 additionally assessed indicators and the additional part of your<br/>score was calculated from SAM 02.2b, SAM 02.4, SAM 04.3, SAM 05.2.

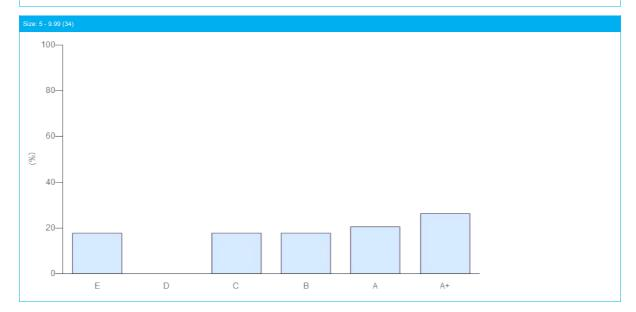
INDICATOR MEDIAN YOUR CHANGE AGAINST LAST SECTION SCORE YEAR NUMBER TYPE TOPIC Selection, appointment and review of  $\star\star\star$ SG 12.3 CORE N/A \_ investment consultants (49) Overview \*\*\* SG 12.5 CORE Monitoring fiduciary managers N/A \_ (60) SAM \*\*\* CORE Selection - RI in documentation \*\*\* \_ 02.1 (269) SAM \*\*\* CORE Selection - Strategy \*\*\* \_ 02.2a (269) SAM \*\*\* ADDITIONAL Selection - ESG people/oversight  $\star\star\star$ \_ 02.2b (269) Selection SAM \*\*\* CORE Selection - Portfolio construction/valuation \*\*\* \_ 02.2c (269) SAM \*\*\* CORE Selection processes - General \*\*\* 02.3 (269) SAM \*\*\* ADDITIONAL Selection processes - RI considerations \*\*\* 02.4 (269) SAM \*\*\* CORE Appointment - General \*\*\* 04.1 (251) SAM  $\star\star\star$ Appointment CORE Appointment - Objectives & Controls  $\star\star\star$ \_ 04 2 (251) SAM \*\*\* ADDITIONAL Appointment - Incentives & Controls  $\star\star\star$ \_ 04.3 (251) SAM \*\*\* CORE Monitoring - General  $\star\star\star$ \_ 05.1 (269) Monitoring SAM \*\*\* ADDITIONAL Monitoring - Measuring progress  $\star\star\star$ \_ 05.2 (269) SAM Outputs and  $\star\star\star$ ADDITIONAL Examples of ESG factors  $\star\star\star$ 0 Outcomes 09.1 (269) \*\*\* SG 19 CORE Communication Disclosure of RI considerations \*\*\* (269)

Your Indirect - Private Equity module score has been compared to relevant peer groups in a series of distribution charts below.

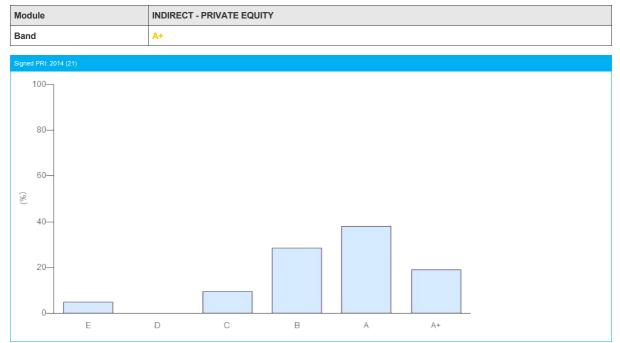



Your Indirect - Private Equity module score has been compared to relevant peer groups in a series of distribution charts below.





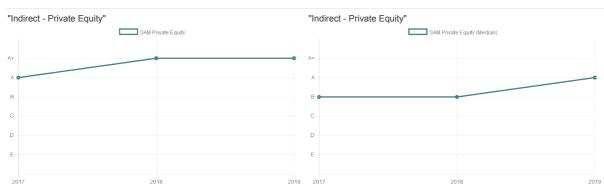
Your Indirect - Private Equity module score has been compared to relevant peer groups in a series of distribution charts below.





#### Your Company Year-On-Year Performance

#### Average Year-On-Year Trends



# **DIRECT - LISTED EQUITY - INCORPORATION**

#### MODULE OVERVIEW

The table below provides an overview of your Listed Equity Incorporation Band as well as your scores for Screening and/or Integration strategies. You receive a single score for this module, which is based on your main incorporation strategy, calculated using your reported information in indicator LEI 03. Both the Screening and Integration scores, if applicable, are presented in more detail in the following pages. Thematic approaches are not scored.

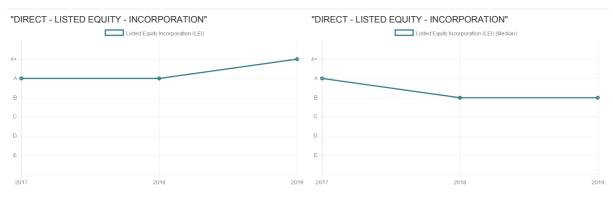
Module Band	A+
Score based on	Screening & Integration
Screening	A+
Integration	A+
Thematic	Not Scored

#### OVERVIEW OF INCORPORATION STRATEGIES (LEI 03)

ESG INCORPORATION STRATEGY	PERCENTAGE OF ACTIVE LISTED EQUITY TO WHICH THE STRATEGY IS APPLIED (%)
Screening alone	0 %
Thematic alone	0 %
Integration alone	0 %
Screening + integration strategies	100 %
Thematic + integration strategies	0 %
Screening + thematic strategies	0 %
All three strategies combined	0 %
No incorporation strategies applied	0 %

#### Your Company Year-On-Year Performance

## Average Year-On-Year Trends



# **Direct - LISTED EQUITY - SCREENING**

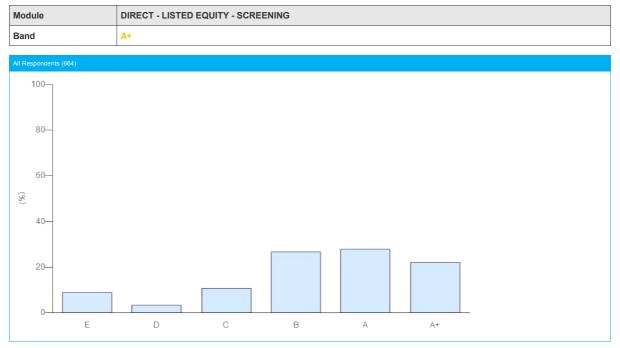
#### Indicator Scorecard

This module looks at how your organisation applies ESG screening to your internally managed listed equity holdings. If your organisation did not respond to an applicable indicator, you will see a score of  $\frac{1}{\sqrt{2}}$ 

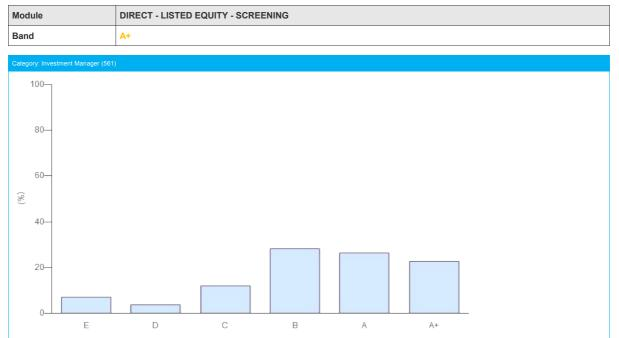
Module	LISTED EQUITY - INCORPORATION
Incorporation Strategy	SCREENING
Total Score	15 ★ (out of a maximum 15 ★ from 5 indicators). Your score includes 2 additionally assessed indicators and the additional part of your score was calculated from LEI 02, LEI 03.
Band	A+

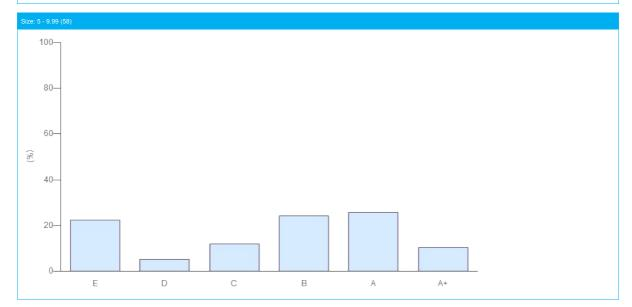
SECTION			INDICATOR	MEDIAN	YOUR	CHANGE AGAINST	
SECTION	NUMBER	TYPE	ТОРІС	PEER SCORE (# PEERS)	SCORE	LAST YEAR	
IMPLEMENTATION	LEI 02	ADDITIONAL	Type of ESG information used in investment decision	<b>★★★</b> (664)	***	_	
PROCESSES	LEI 03	ADDITIONAL	Information from engagement and/or voting used in investment decision-making	<b>★★★</b> (664)	***	_	
IMPLEMENTATION: SCREENING	LEI 05	CORE	Processes to ensure screening is based on robust analysis	<b>★★★</b> (664)	***	_	
	LEI 06	ADDITIONAL	Processes to ensure fund criteria are not breached	★★☆ (664)	***	_	
COMMUNICATION	SG 19a	CORE	Disclosure of approach to public	★☆☆ (664)	***	0	
	SG 19b	CORE	Disclosure of approach to clients/beneficiaries	★★☆ (664)	***	_	

Your Direct - Listed Equity - Screening module score has been compared to relevant peer groups in a series of distribution charts below.

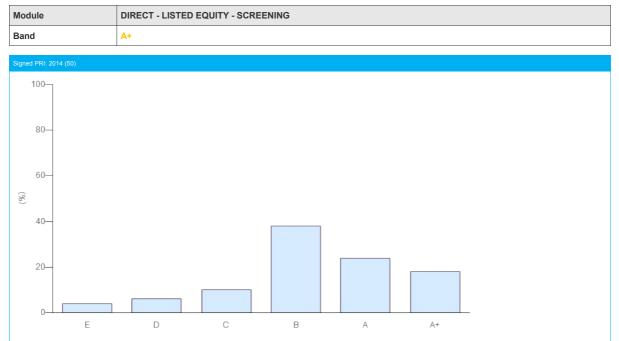


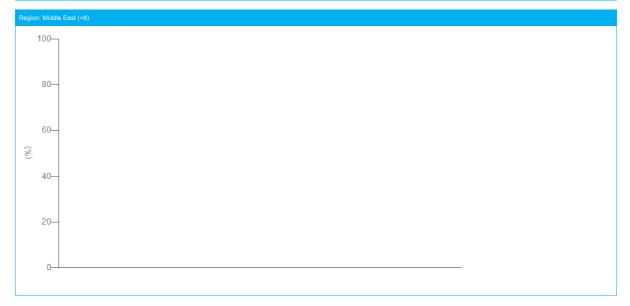
Your Direct - Listed Equity - Screening module score has been compared to relevant peer groups in a series of distribution charts below.





Your Direct - Listed Equity - Screening module score has been compared to relevant peer groups in a series of distribution charts below.





# **Direct - LISTED EQUITY - INTEGRATION**

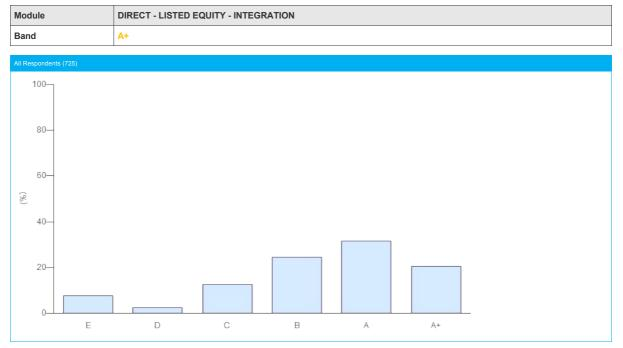
#### Indicator Scorecard

This module looks at how your organisation integrates ESG issues into investment decision making for your internally managed listed equity holdings. If your organisation did not respond to an applicable indicator, you will see a score of

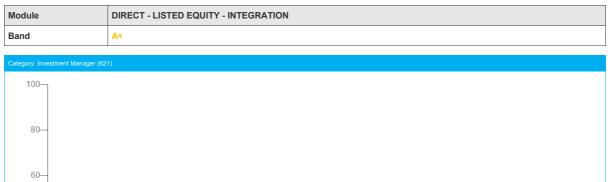
Module	LISTED EQUITY - INCORPORATION
Incorporation Strategy	INTEGRATION
Total Score	21 ★ (out of a maximum 21 ★ from 7 indicators). Your score includes 2 additionally assessed indicators and the additional part of your score was calculated from LEI 02, LEI 03.
Band	A+

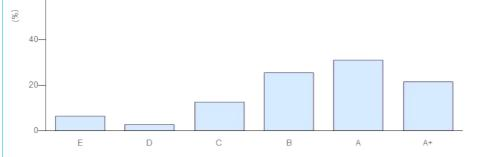
SECTION	INDICATOR			MEDIAN	YOUR	CHANGE AGAINST	
SECTION	NUMBER	TYPE	ТОРІС	PEER SCORE (# PEERS)	SCORE	LAST YEAR	
IMPLEMENTATION	LEI 02	ADDITIONAL	Type of ESG information used in investment decision	<b>★★★</b> (725)	***	_	
PROCESSES	LEI 03	ADDITIONAL	Information from engagement and/or voting used in investment decision-making	<b>★★★</b> (725)	***	_	
	LEI 08	CORE	Review ESG issues while researching companies/sectors	<b>★★★</b> (725)	***	_	
IMPLEMENTATION: INTEGRATION	LEI 09	CORE	Processes to ensure integration is based on robust analysis	<b>★★★</b> (725)	***	_	
	LEI 10	CORE	Aspects of analysis ESG information is integrated into	<b>★★★</b> (725)	***	_	
COMMUNICATION	SG 19a	CORE	Disclosure of approach to public	★☆☆ (725)	***	0	
CONNONICATION	SG 19b	CORE	Disclosure of approach to clients/beneficiaries	★★☆ (725)	***	_	

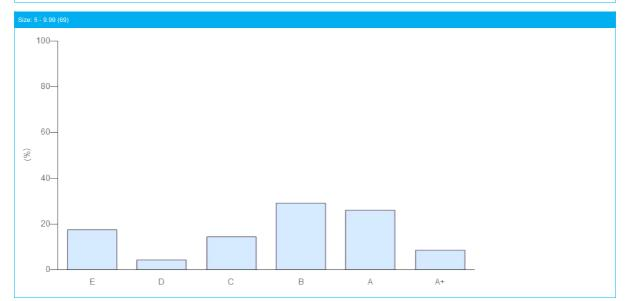
Your Direct - Listed Equity - Integration module score has been compared to relevant peer groups in a series of distribution charts below.



Your Direct - Listed Equity - Integration module score has been compared to relevant peer groups in a series of distribution charts below.





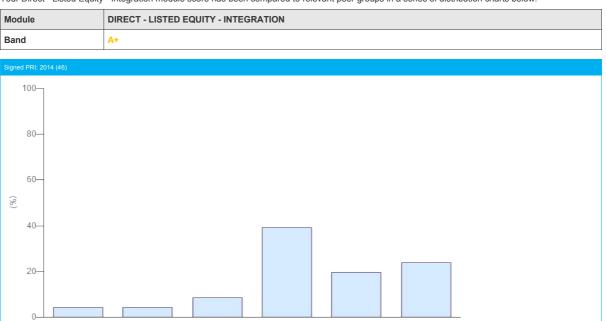


Е

D

С

Your Direct - Listed Equity - Integration module score has been compared to relevant peer groups in a series of distribution charts below.





В

А

A+

# **DIRECT - LISTED EQUITY - ACTIVE OWNERSHIP**

#### MODULE OVERVIEW

The table below provides an overview of your Listed Equity Active Ownership Band. This is based on your score for engagement and (proxy) voting.

If applicable, you will see a separate score for engagements run internally, collaboratively and through service providers. Your engagement score is based on your main engagement approach, calculated using your reported information in indicator LEA 11. Your main approach is based on the combination of the quantity and comprehensiveness of engagements and your role/involvement. The Engagement score is not dependent on how you conduct your engagements and the top score can be achieved regardless of who conducts the engagements. For more information please see the assessment methodology and detailed methodology.

The scores for each applicable engagement approach are presented in more detail in the following pages.

Active Ownership Band	В
Engagement Band	NA
Score based on:	None
Individual Engagement Band	NA
Collaborative Engagement Band	NA
Service Provider Engagement Band	NA
(Proxy) Voting Band	В

# **Direct - LISTED EQUITY - (PROXY) VOTING**

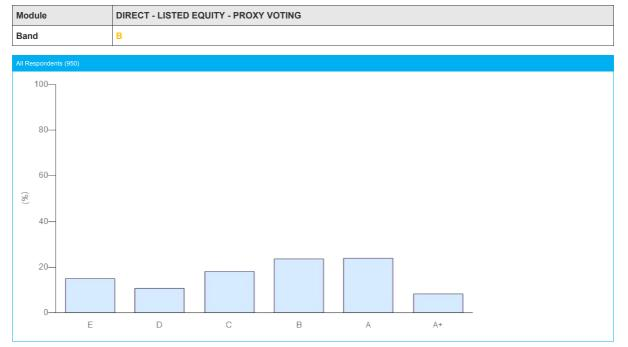
#### Indicator Scorecard

This section looks at how your organisation conducts (proxy) voting and shareholder resolutions decided upon by you or on your behalf by service providers in relation to your listed equity holdings. If your organisation did not respond to an applicable indicator, you will see a score of the two service to the two service providers in relation to your listed equity holdings.

Sec	tion	(PROXY) VOTING & SHAREHOLDER RESOLUTIONS
Tota Sco		13 ★ (out of a maximum 21 ★ from 7 indicators). Your score includes 2 additionally assessed indicators and the additional part of your score was calculated from LEA 18, LEA 19.
Ban	nd	В

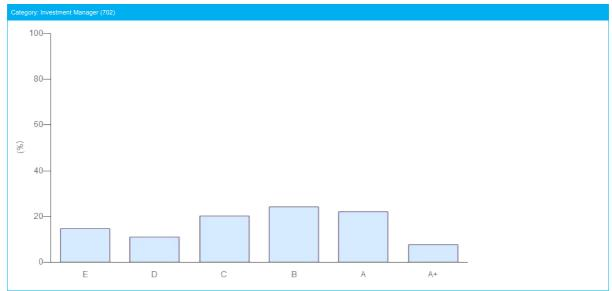
SECTION	INDICATOR			MEDIAN	YOUR	CHANGE AGAINST	
SECTION	NUMBER	TYPE	ТОРІС	PEER SCORE (# PEERS)	SCORE	LAST YEAR	
	LEA 01	CORE	Voting policy	★★☆ (950)	***	_	
PROCESS	LEA 13	ADDITIONAL	Reviewing service provider voting recommendations	★☆☆ (106)	N/A	_	
PROCESS	LEA 14	ADDITIONAL	Securities lending programme	<b>☆☆☆</b> (475)	N/A	_	
	LEA 16	CORE	Informing companies of the rationale of abstaining/voting against management	★☆☆ (900)	***	_	
	LEA 17	CORE	Percentage of (proxy) votes cast	★★★ (950)	***	_	
OUTPUTS & OUTCOMES	LEA 18	ADDITIONAL	Voting instructions issued	★★★ (950)	***	_	
	LEA 19	ADDITIONAL	Escalation strategy	<b>☆☆☆</b> (950)	***	_	
COMMUNICATION	SG 19a	CORE	Disclosure of approach to public	<b>☆☆☆</b> (950)	★★☆	0	
	SG 19b	CORE	Disclosure of approach to clients/beneficiaries	★★☆ (950)	***	_	

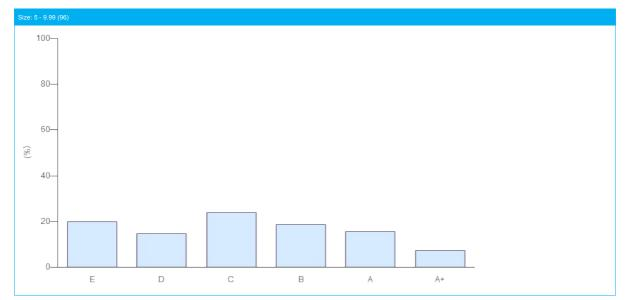
Your Direct - Listed Equity - Proxy voting module score has been compared to relevant peer groups in a series of distribution charts below.



Your Direct - Listed Equity - Proxy voting module score has been compared to relevant peer groups in a series of distribution charts below.

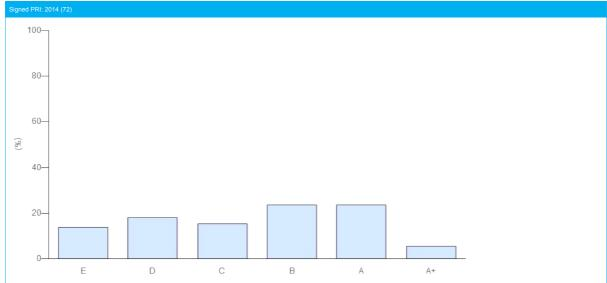
Module	DIRECT - LISTED EQUITY - PROXY VOTING
Band	В





Your Direct - Listed Equity - Proxy voting module score has been compared to relevant peer groups in a series of distribution charts below.

Module	DIRECT - LISTED EQUITY - PROXY VOTING
Band	В





# **DIRECT - PRIVATE EQUITY**

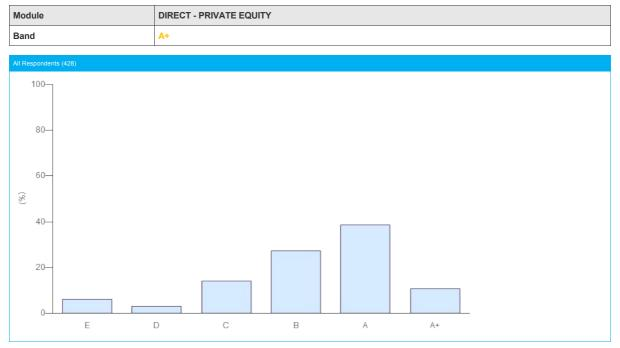
#### Indicator Scorecard

This module looks at responsible investment implementation during fundraising, pre- and post-investment processes.

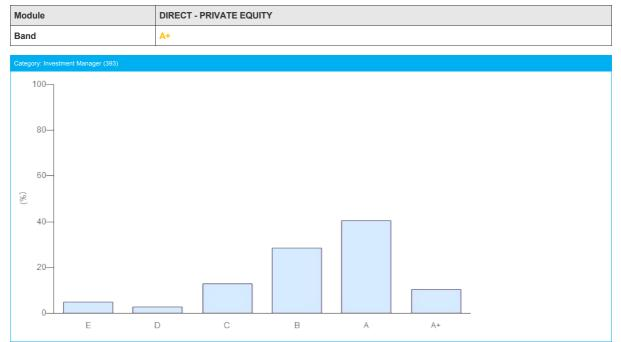
Modu	e PRIVATE EQUITY
Total Score	29 ★ (out of a maximum 30 ★ from 10 indicators). Your score includes 3 additionally assessed indicators and the additional part of your score was calculated from PE 04, PE 07, PE 08.
Band	A+

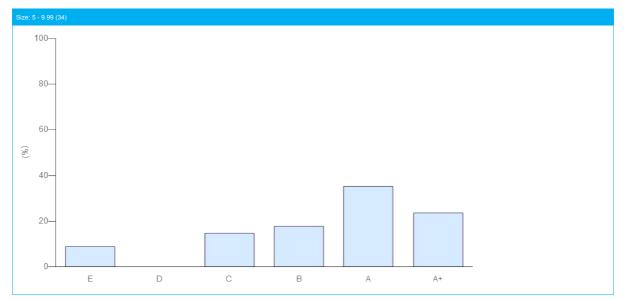
	INDICATOR			MEDIAN	YOUR	CHANGE	
SECTION	NUMBER	ТҮРЕ	ТОРІС	PEER SCORE (# PEERS)	SCORE	AGAINST LAST YEAR	
OVERVIEW	PE 02	CORE	Investment guidelines and RI	<b>★★★</b> (428)	***	_	
FUNDRAISING	PE 03	CORE	Fund placement documents and RI	<b>★★★</b> (379)	***	_	
	PE 04	ADDITIONAL	Formal commitments to RI	<b>★★★</b> (378)	***	_	
	PE 06	CORE	Types of ESG information considered in investment selection	<b>★★★</b> (428)	***	_	
PRE-INVESTMENT (SELECTION)	PE 07	ADDITIONAL	Encouraging improvements in investees	<b>★★★</b> (428)	***	_	
	PE 08	ADDITIONAL	ESG impact measures in selection process	★★☆ (428)	***	0	
	PE 09	CORE	Proportion of companies monitored on their ESG performance	<b>★★★</b> (428)	***	_	
POST-INVESTMENT (MONITORING	PE 10	CORE	Proportion of portfolio companies with sustainability policy	★★☆ (428)	★★☆	_	
& ACTIVE OWNERSHIP)	PE 11	ADDITIONAL	Actions taken by portfolio companies to incorporate ESG issues into operations	★★☆ (428)	***	_	
	PE 13	ADDITIONAL	Disclosure of ESG issues in pre-exit	<b>★★★</b> (321)	N/A	_	
OUTPUTS AND OUTCOMES	PE 14	ADDITIONAL	ESG issues affected financial/ESG performance	<b>☆☆☆</b> (428)	***	_	
COMMUNICATION	SG 19a	CORE	Disclosure of approach to public	<b>☆☆☆</b> (428)	***	_	
CONTROLOTION	SG 19b	CORE	Disclosure of approach to clients/beneficiaries	<b>★★★</b> (428)	***	_	

Your Direct - Private Equity module score has been compared to relevant peer groups in a series of distribution charts below.

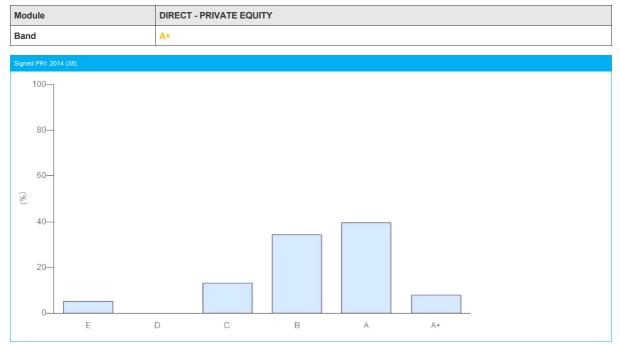



Your Direct - Private Equity module score has been compared to relevant peer groups in a series of distribution charts below.





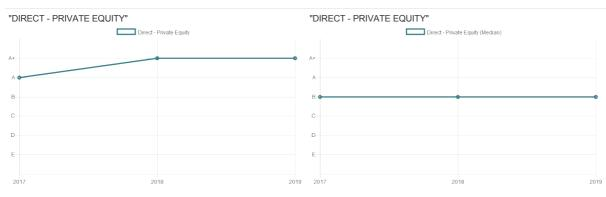
Your Direct - Private Equity module score has been compared to relevant peer groups in a series of distribution charts below.





#### Your Company Year-On-Year Performance

#### Average Year-On-Year Trends



## **DIRECT - PROPERTY**

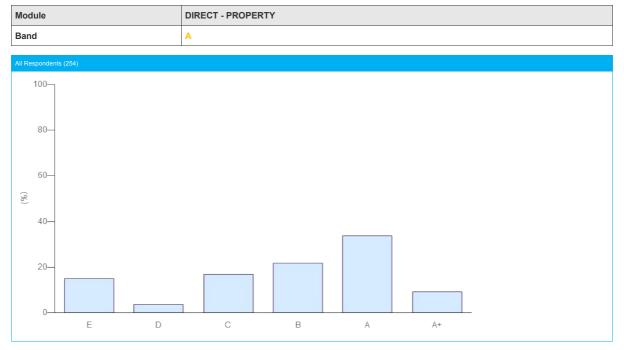
#### Indicator Scorecard

This module looks at responsible investment implementation during fundraising, pre- and post-investment processes.

Module	PROPERTY
Total Score	47 ★ (out of a maximum 51 ★ from 17 indicators). Your score includes 4 additionally assessed indicators and the additional part of your score was calculated from PR 05, PR 15, PR 03.
Band	Α

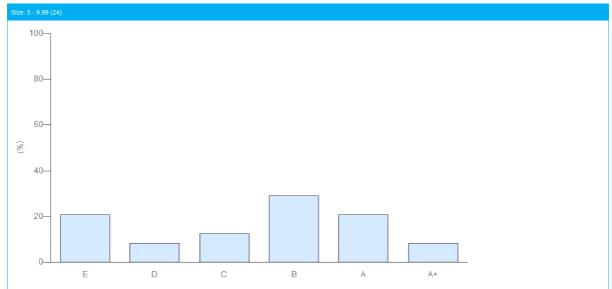
SECTION	INDICATOR				YOUR	CHANGE AGAINST
SECTION	NUMBER	ТҮРЕ	ТОРІС	PEER SCORE (# PEERS)	SCORE	LAST YEAR
OVERVIEW	PR 01	CORE	Responsible Property Investment (RPI) policy	<b>★★★</b> (254)	***	—
FUNDRAISING	PR 02	CORE	Fund placement documents and RI	★★☆ (165)	***	_
	PR 03	ADDITIONAL	Formal commitments to RI	★★☆ (135)	★★☆	_
	PR 04	CORE	Incorporating ESG issues when selecting investments	<b>★★★</b> (254)	***	_
PRE-INVESTMENT	PR 05	ADDITIONAL	Types of ESG information considered in investment selection	<b>★★★</b> (254)	***	_
	PR 06	CORE	ESG issues impact in selection process	<b>★★★</b> (244)	***	_
SELECTION, APPOINTMENT &	PR 07a	CORE	ESG issues in selection	<b>★★★</b> (175)	***	_
MONITORING THIRD-PARTY PROPERTY	PR 07b	CORE	ESG issues in appointment	<b>★★★</b> (175)	***	_
MANAGERS	PR 07c	CORE	ESG issues in monitoring	<b>★★★</b> (175)	***	_
	PR 09	CORE	ESG targets that were set and monitored	★★☆ (254)	***	0
	PR 11a	CORE	Developments and refurbishments	★★★ (250)	***	_
POST-INVESTMENT	PR 11b	CORE	ESG Considerations	★★★ (250)	***	_
T GOT-INVESTIMENT	PR 12	CORE	Occupier engagement	★☆☆ (254)	***	_
	PR 13	ADDITIONAL	Green leases or MOUs	<b>☆☆☆</b> (231)	★★☆	•
	PR 14	ADDITIONAL	Proportion of assets engaged with on community issues	<b>☆☆☆</b> (254)	***	_
OUTPUTS	PR 15	ADDITIONAL	ESG issues affected financial/ESG performance	★★☆ (254)	***	_
COMMUNICATION	SG 19a	CORE	Disclosure of approach to public	<b>☆☆☆</b> (254)	***	_
CONNOMICATION	SG 19b	CORE	Disclosure of approach to clients/beneficiaries	<b>★★★</b> (254)	***	-

Your Direct - Property module score has been compared to relevant peer groups in a series of distribution charts below.




Your Direct - Property module score has been compared to relevant peer groups in a series of distribution charts below.





Your Direct - Property module score has been compared to relevant peer groups in a series of distribution charts below.





#### Your Company Year-On-Year Performance

#### Average Year-On-Year Trends

